Building an Elastic Main-Memory Database: E-Store

AARON J. ELMORE AELMORE@CS.UCHICAGO.EDU



Collaboration Between Many

Rebecca Taft, Vaibhav Arora, Essam Mansour, Marco Serafini, Jennie Duggan, Aaron J. Elmore, Ashraf Aboulnaga, Andy Pavlo, Amr El Abbadi, Divy Agrawal, Michael Stonebraker

E-Store @ VLDB 2015, Squall @ SIGMOD 2015, E-Store++ @ ????



Carnegie Mellon University



NORTHWESTERN UNIVERSITY



معهد قطر لبحوث الحوسبة Qatar Computing Research Institute

Member of Qatar Joundation நல் வலல்லால் விலையில் விலையில் விலையில் விலையில் விலையில் விலையில் விலையில் விலையில்





Databases are Great

Developer ease via ACID

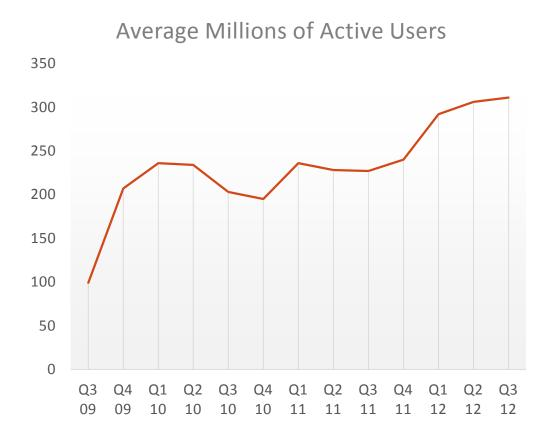
Turing Award winning great



But they are Rigid and Complex



Growth...



Rapid growth of some web services led to design of new "web-scale" databases...



Rise of NoSQL

Scaling is needed

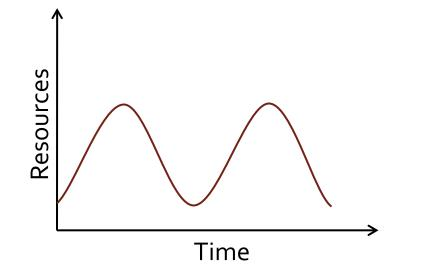
Chisel away at functionality

- No transactions
- No secondary indexes
- Minimal recovery
- Mixed Consistency

Not always suitable...

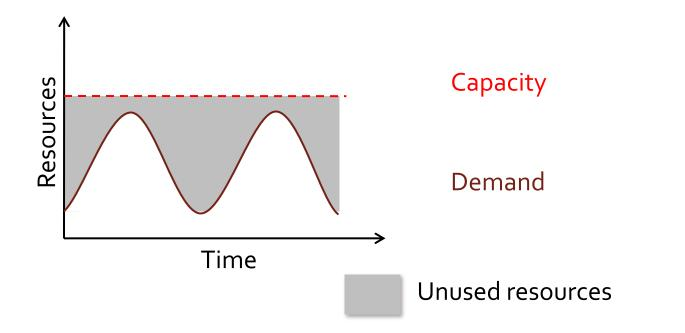


Workloads Fluctuate

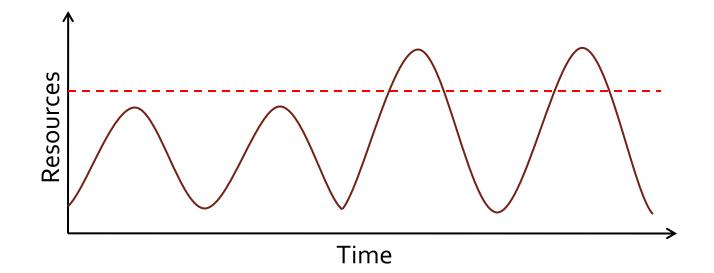


Demand

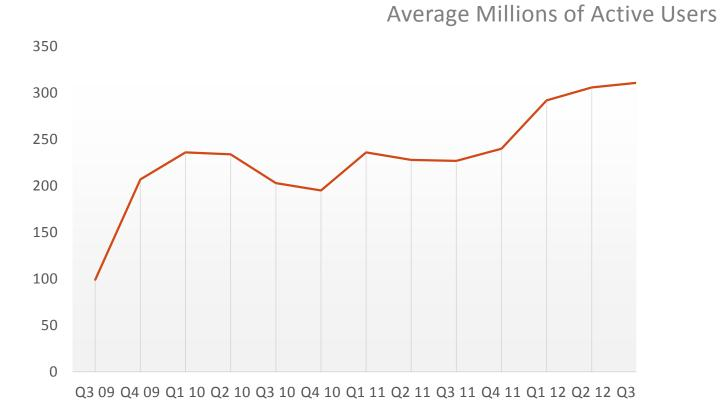
Peak Provisioning



Peak Provisioning isn't Perfect




Growth is not always sustained



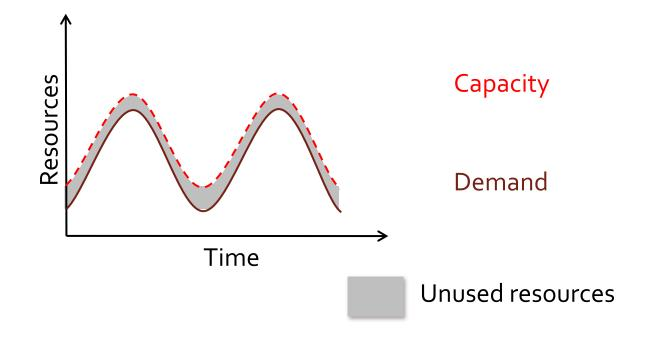
http://www.statista.com/statistics/273569/monthly-active-users-of-zynga-games/

Need Elasticity



ELASTICITY > SCALABILITY

The Promise of Elasticity



Primary use-cases for elasticity

Database-as-a-Service with elastic placement of noncorrelated tenants, often low utilization per tenant.

High-throughput transactional systems (OLTP)

No Need to Weaken the Database!

High Throughput = Main Memory

Cost per GB for RAM is dropping.

Network memory is faster than local disk.

Much faster than disk based DBs.

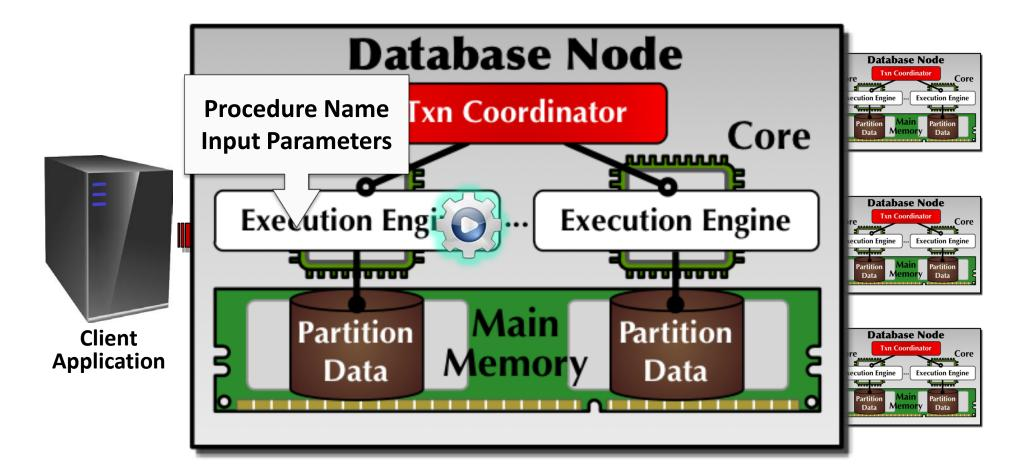
Approaches for "NewSQL" mainmemory*

Highly concurrent, latch-free data structures

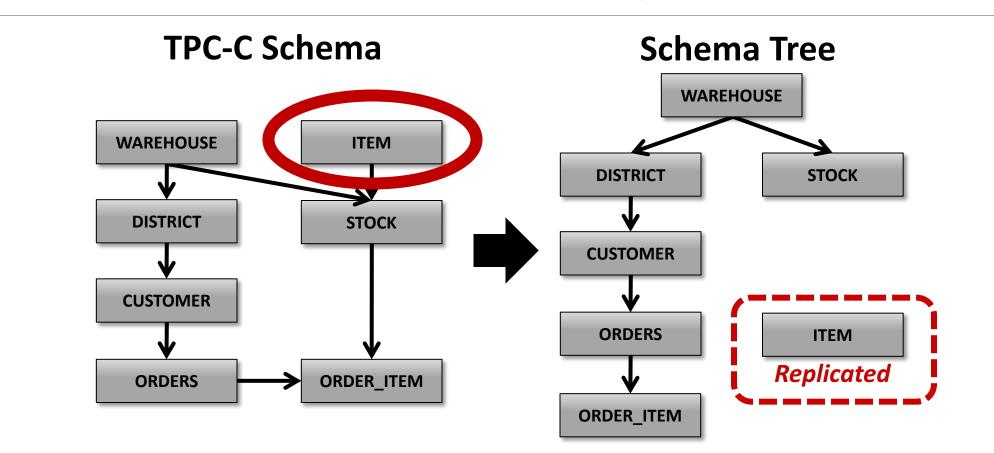
Partitioning into single-threaded executors

*Excuse the generalization

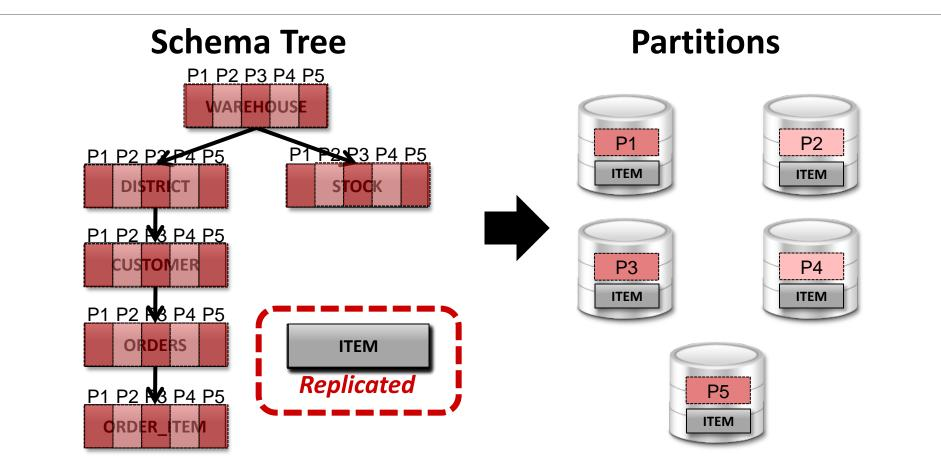
B-Store



Database Partitioning



Database Partitioning



Slide Credits: Andy Pavlo

Many OLTP applications suffer from variable load and high skew:

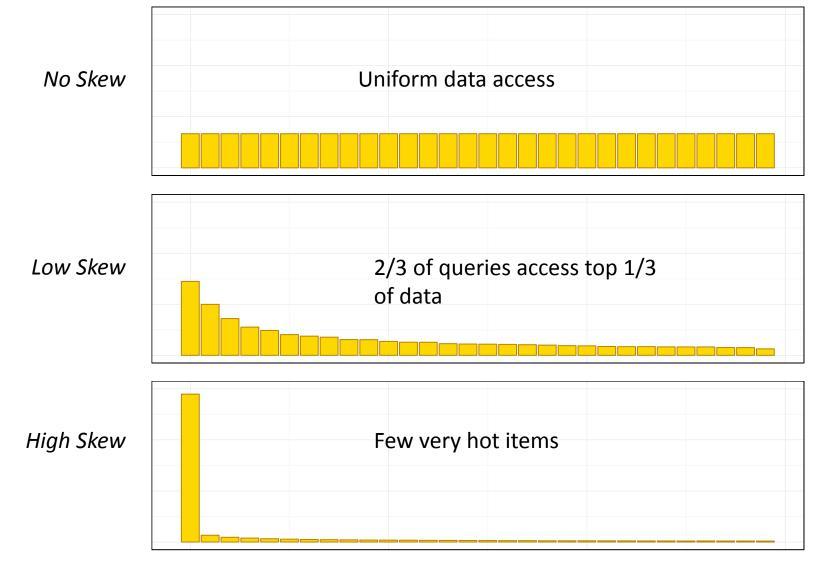
Extreme Skew: 40-60% of NYSE trading volume is on 40 individual stocks

Time Variation: Load "follows the sun"

Seasonal Variation: Ski resorts have high load in the winter months

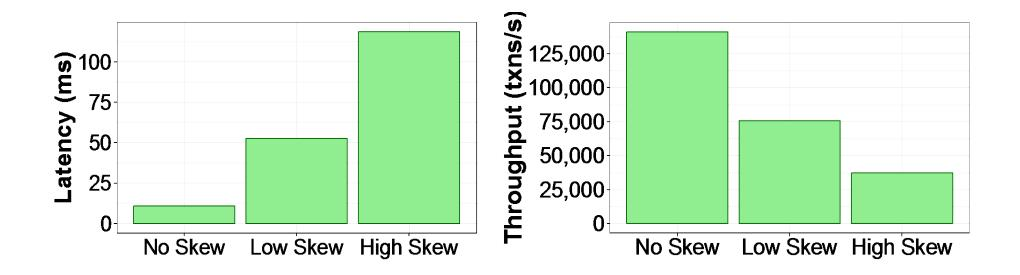
Load Spikes: First and last 10 minutes of trading day have 10X the average volume

Hockey Stick Effect: A new application goes "viral"



High skew increases latency by 10X and decreases throughput by 4X

Partitioned shared-nothing systems are especially susceptible



Possible solutions:

• Provision resources for peak load (Very expensive and brittle!)

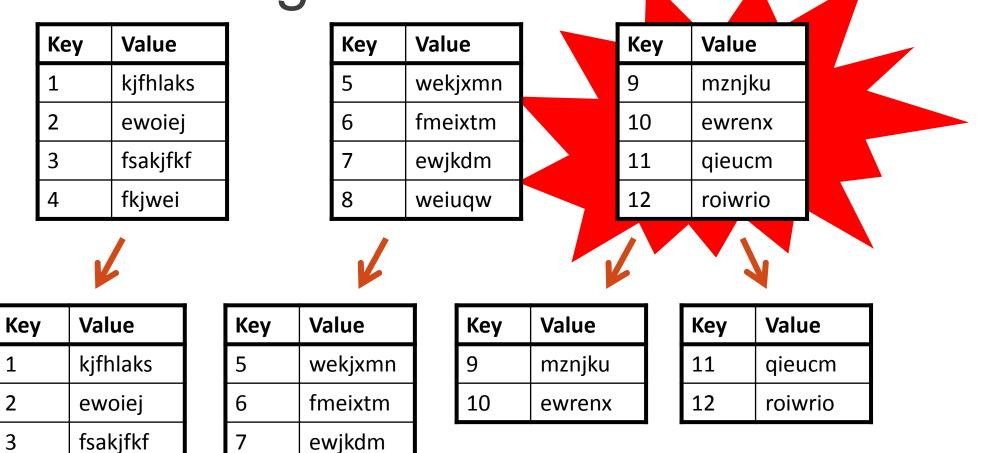
o Limit load on system (Poor performance!)

• Enable system to elastically scale in or out to dynamically adapt to changes in load

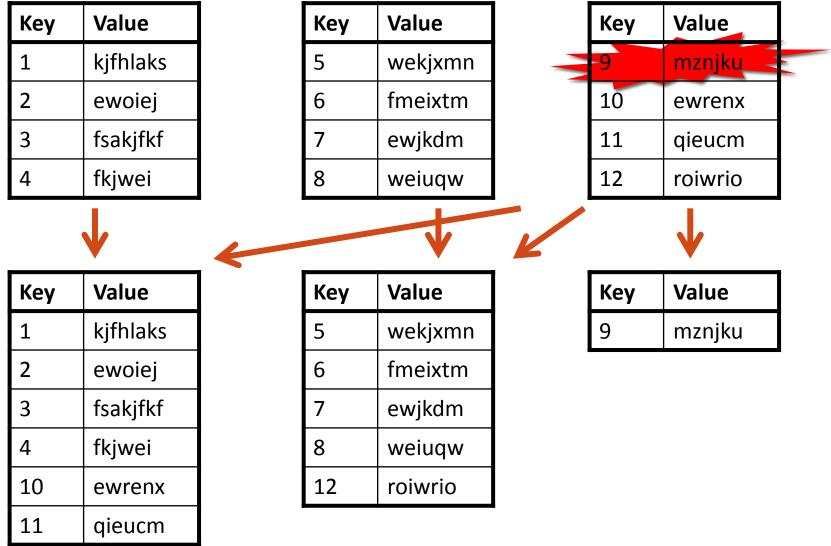
Elastic Scaling

fkjwei

weiuqw



Load Balancing



Two-Tiered Partitioning

What if only a few specific tuples are very hot? Deal with them separately!

Two tiers:

- **1**. Individual hot tuples, mapped explicitly to partitions
- 2. Large blocks of colder tuples, hash- or range-partitioned at coarse granularity

Possible implementations:

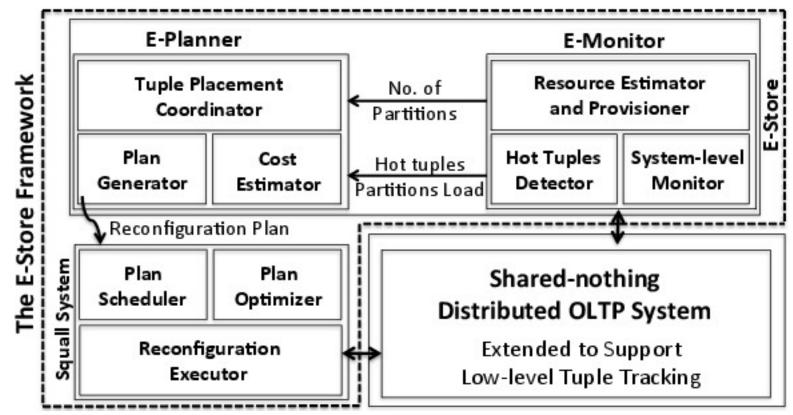
- Fine-grained range partitioning
- Consistent hashing with virtual nodes
- Lookup table combined with any standard partitioning scheme

Existing systems are "one-tiered" and partition data only at course granularity

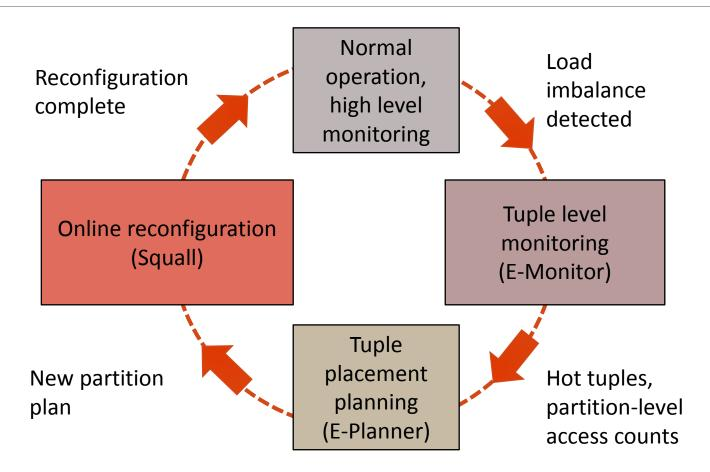
• Unable to handle cases of extreme skew

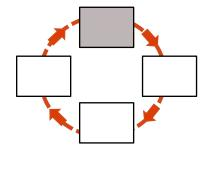
E-Store

End-to-end system which extends H-Store (a distributed, shared-nothing, main memory DBMS) with automatic, adaptive, two-tiered elastic partitioning



E-Store

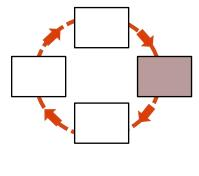




E-Monitor: High-Level Monitoring

High level system statistics collected every ~1 minute

- CPU indicates system load, used to determine whether to add or remove nodes, or reshuffle the data
- Accurate in H-Store since partition executors are pinned to specific cores
- Cheap to collect
- When a load imbalance (or overload/underload) is detected, detailed monitoring is triggered



E-Monitor: Tuple-Level Monitoring

Tuple-level statistics collected in case of load imbalance

- Finds the top 1% of tuples accessed per partition (read or written) during a 10 second window
- Finds total access count per block of cold tuples

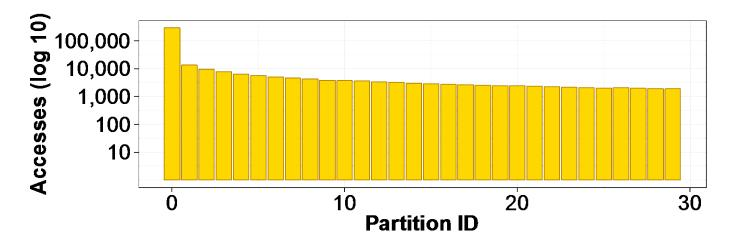
Can be used to determine workload distribution, using tuple access count as a proxy for system load

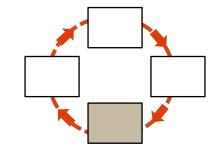
o Reasonable assumption for main-memory DBMS w/ OLTP workload

Minor performance degradation during collection



Sample output





E-Planner

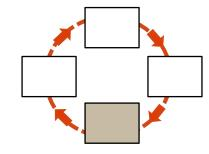
Given current partitioning of data, system statistics and hot tuples/partitions from E-Monitor, E-Planner determines:

- Whether to add or remove nodes
- How to balance load

Optimization problem: minimize data movement (migration is not free) while balancing system load.

We tested five different data placement algorithms:

- One-tiered bin packing (ILP computationally intensive!)
- Two-tiered bin packing (ILP computationally intensive!)
- First Fit (global repartitioning to balance load)
- Greedy (only move hot tuples)
- Greedy Extended (move hot tuples first, then cold blocks until load is balanced)



| Hot | Accesses | Range | Accesses |
|--------|----------|----------|----------|
| tuples | | 3-1000 | 5,000 |
| 0 | 20,000 | 1000-200 | 00 3,000 |
| 1 | 12,000 | 2000-300 | 0 2,000 |
| 2 | 5,000 | | |

Current YCSB partition plan

"usertable": {

0: [0-100000) 1: [100000-200000) 2: [200000-300000)



New YCSB partition plan

"usertable": {

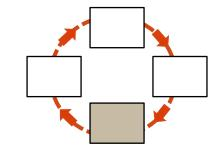
0: [1000-100000) 1: [1-2),[100000-200000) 2: [200000-300000),[0-1), [2-1000)

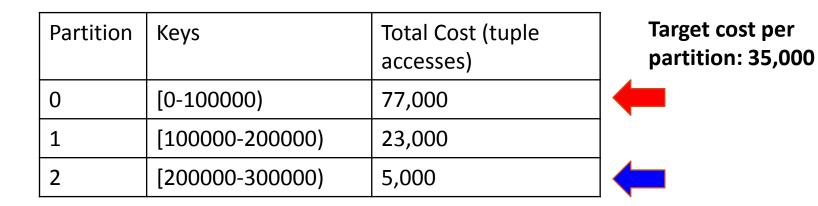
| Partition | Keys | Total Cost (tuple accesses) |
|-----------|-----------------|-----------------------------|
| 0 | [0-100000) | 77,000 |
| 1 | [100000-200000) | 23,000 |
| 2 | [200000-300000) | 5,000 |

Target cost per partition: 35,000

| Hot | Accesses | | |
|--------|----------|---|---|
| tuples | | | |
| 0 | 20,000 | - | - |
| 1 | 12,000 | - | _ |
| 2 | 5,000 | | |

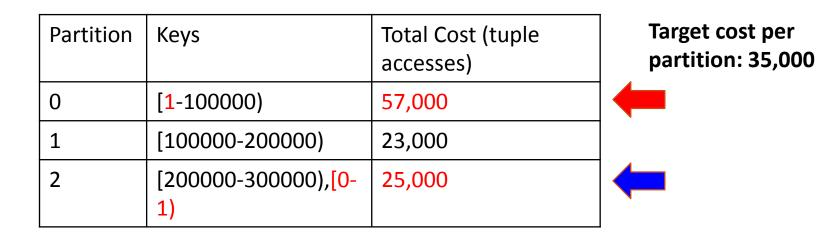
| Range | Accesses |
|-----------|----------|
| 3-1000 | 5,000 |
| 1000-2000 | 3,000 |
| 2000-3000 | 2,000 |
| | |

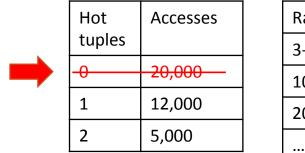




| Hot | Accesses | Range |
|--------|----------|-----------|
| tuples | | 3-1000 |
| 0 | 20,000 | 1000-2000 |
| 1 | 12,000 | 2000-3000 |
| 2 | 5,000 | |
| | | ••• |

| Range | Accesses | |
|-----------|----------|--|
| 3-1000 | 5,000 | |
| 1000-2000 | 3,000 | |
| 2000-3000 | 2,000 | |
| | | |





| Range | Accesses |
|-----------|----------|
| 3-1000 | 5,000 |
| 1000-2000 | 3,000 |
| 2000-3000 | 2,000 |
| | |

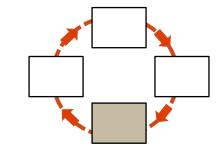
E-Planner: Greedy Extended Algorithm

| Partition | Keys | Total Cost (tuple accesses) |
|-----------|---------------------------|-----------------------------|
| 0 | [1-100000) | 57,000 |
| 1 | [100000-200000) | 23,000 |
| 2 | [200000-300000),[0- 1) | 25,000 |

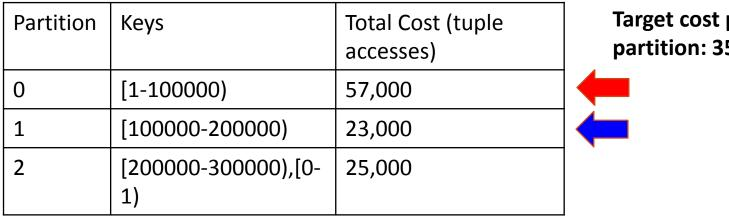
Target cost per partition: 35,000

| Hot | Accesses | R |
|--------|--------------------|---|
| tuples | | 3 |
| -0 | -20,000 | 1 |
| 1 | 12,000 | 2 |
| 2 | 5,000 | |

| Range | Accesses |
|-----------|----------|
| 3-1000 | 5,000 |
| 1000-2000 | 3,000 |
| 2000-3000 | 2,000 |
| | |



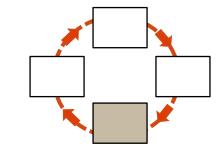
E-Planner: Greedy Extended Algorithm



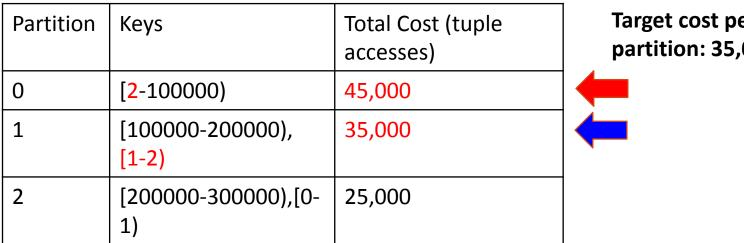
| Hot tuples | Accesses | R 3 |
|---------------|----------|--------|
| -0 | -20,000 | 1 |
| 1 | 12,000 | 2 |
| 2 | 5,000 | |

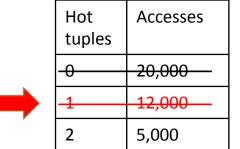
| Range | Accesses |
|-----------|----------|
| 3-1000 | 5,000 |
| 1000-2000 | 3,000 |
| 2000-3000 | 2,000 |
| | |

Target cost per partition: 35,000



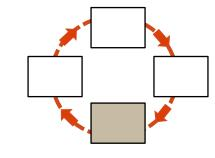
E-Planner: Greedy Extended Algorithm





| Range | Accesses |
|-----------|----------|
| 3-1000 | 5,000 |
| 1000-2000 | 3,000 |
| 2000-3000 | 2,000 |
| ••• | |

Target cost per partition: 35,000



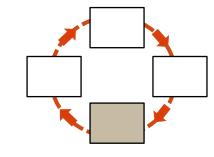
E-Planner: Greedy Extended Algorithm

| Partition | Keys | Total Cost (tuple accesses) |
|-----------|---------------------------|-----------------------------|
| 0 | [2-100000) | 45,000 |
| 1 | [100000-200000), [1-2) | 35,000 |
| 2 | [200000-300000),[0- 1) | 25,000 |

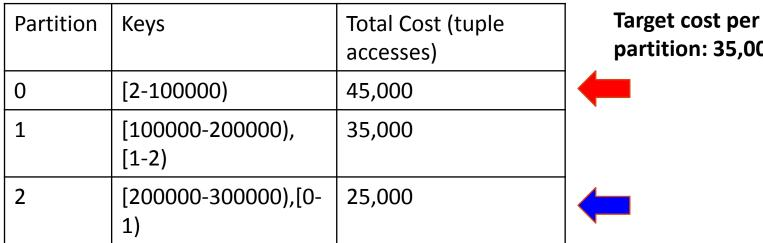
Target cost per partition: 35,000

| Hot tuples | Accesses | |
|---------------|----------------------|--|
| -0 | -20,000 - | |
| -1 | 12,000 | |
| 2 | 5,000 | |

| _ | - |
|-----------|----------|
| Range | Accesses |
| 3-1000 | 5,000 |
| 1000-2000 | 3,000 |
| 2000-3000 | 2,000 |
| ••• | |



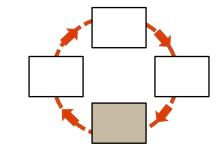
E-Planner: Greedy Extended Algorithm



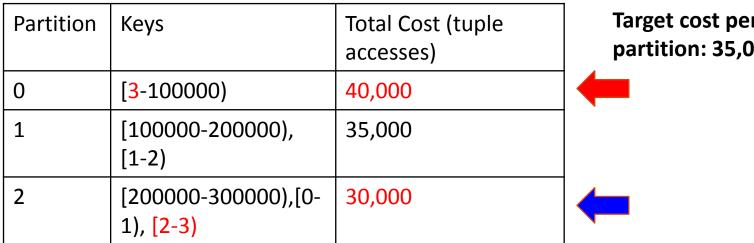
| Hot tuples | Accesses |
|---------------|--------------------|
| -0 | -20,000 |
| -1 | 12,000 |
| 2 | 5,000 |

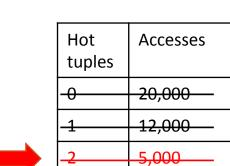
| Range | Accesses |
|-----------|----------|
| 3-1000 | 5,000 |
| 1000-2000 | 3,000 |
| 2000-3000 | 2,000 |
| | |

partition: 35,000



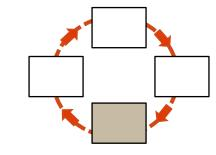
E-Planner: Greedy Extended Algorithm





| Range | Accesses |
|-----------|----------|
| 3-1000 | 5,000 |
| 1000-2000 | 3,000 |
| 2000-3000 | 2,000 |
| | |

Target cost per partition: 35,000



E-Planner: Greedy Extended Algorithm

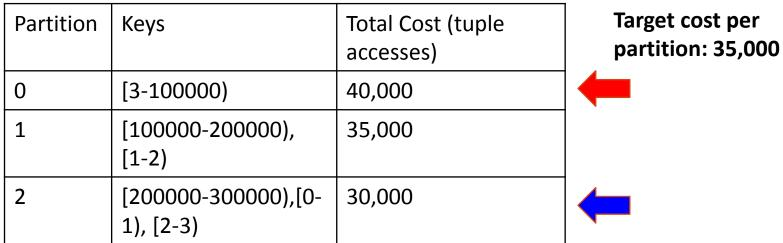
| Partition | Keys | Total Cost (tuple accesses) |
|-----------|----------------------------------|-----------------------------|
| 0 | [3-100000) | 40,000 |
| 1 | [100000-200000), [1-2) | 35,000 |
| 2 | [200000-300000),[0- 1), [2-3) | 30,000 |

Target cost per partition: 35,000

| Hot tuples | Accesses |
|---------------|--------------------|
| -0 | 20,000 |
| -1 | 12,000 |
| 2 | - 5,000 |


| Range | Accesses |
|-----------|----------|
| 3-1000 | 5,000 |
| 1000-2000 | 3,000 |
| 2000-3000 | 2,000 |
| | |

E-Planner: Greedy Extended Algorithm

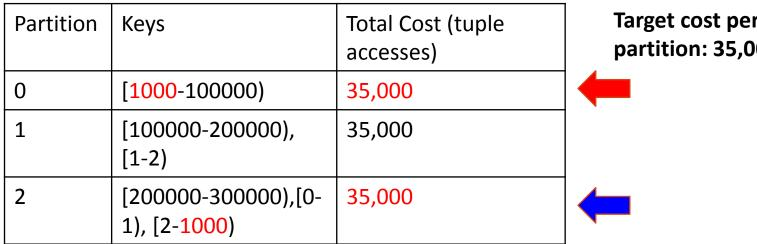


| Hot tuples | Accesses |
|---------------|----------|
| -0 | 20,000 |
| -1 | 12,000 |
| _2 | 5,000 |

| Range | Accesses | |
|-----------|----------|--|
| 3-1000 | 5,000 | |
| 1000-2000 | 3,000 | |
| 2000-3000 | 2,000 | |
| | | |




E-Planner: Greedy Extended Algorithm



| Hot tuples | Accesses |
|---------------|----------|
| -0 | 20,000 |
| -1 | 12,000 |
| _2 | -5,000 |

| Range | Accesses | |
|--------------------------------------------------------|-------------------|--|
| 3 1000 - 3 - 3 - 3 - 3 - 3 - 3 - 3 - 3 - 3 | -5,000 | |
| 1000-2000 | 3,000 | |
| 2000-3000 | 2,000 | |
| | | |

Target cost per partition: 35,000



E-Planner: Greedy Extended Algorithm

| Partition | Keys | Total Cost (tuple accesses) |
|-----------|-------------------------------------|-----------------------------|
| 0 | [1000-100000) | 35,000 |
| 1 | [100000-200000), [1-2) | 35,000 |
| 2 | [200000-300000),[0- 1), [2-1000) | 35,000 |

Target cost per partition: 35,000

| Hot tuples | Accesses |
|---------------|--------------------|
| -0 | -20,000 |
| -1 | 12,000 |
| _2 | - 5,000 |

| Range | Accesses |
|-------------------------------------------------------------------------------------------------------------------------------------------------------------------------------------------------------------------------------------------------------------------------------------------------------------------------------------------------------------------------------------------------------------------------------------------------------------------------------------------------------------------------------------------------------------------------------------------------------------------------------------------------------------------------------------------------------------------------------------------------------------------------------------------------------------------------------------------------------------|-------------------|
| 3 1000 - 3 1000 - 3 1000 - 3 1000 - 3 1000 - 3 1000 - 3 1000 - 3 1000 - 3 1000 - 3 1000 - 3 1000 - 3 1000 - 3 1000 - 3 1000 - 3 1000 - 3 1000 - 3 1000 - 3 1000 - 3 1000 - 3 1000 - 3 1000 - 3 1000 - 3 1000 - 3 1000 - 3 1000 - 3 1000 - 3 1000 - 3 1000 - 3 1000 - 3 1000 - 3 1000 - 3 1000 - 3 1000 - 3 1000 - 3 1000 - 3 1000 - 3 1000 - 3 1000 - 3 1000 - 3 1000 - 3 1000 - 3 1000 - 3 1000 - 3 1000 - 3 1000 - 3 1000 - 3 1000 - 3 1000 - 3 1000 - 3 1000 - 3 1000 - 3 1000 - 3 1000 - 3 1000 - 3 1000 - 3 1000 - 3 1000 - 3 1000 - 3 1000 - 3 1000 - 3 1000 - 3 1000 - 3 1000 - 3 1000 - 3 1000 - 3 1000 - 3 1000 - 3 1000 - 3 1000 - 3 1000 - 3 1000 - 3 1000 - 3 1000 - 3 1000 - 3 1000 - 3 1000 - 3 1000 - 3 1000 - 3 1000 - 3 1000 - 3 1000 - 3 1000 - 3 1000 - 3 1000 - 3 1000 - 3 1000 - 3 1000 - 3 1000 - 3 1000 - 3 1000 - 3 1000 | -5,000 |
| 1000-2000 | 3,000 |
| 2000-3000 | 2,000 |
| | |

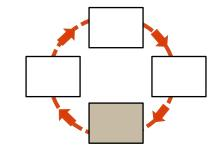
E-Planner: Other Heuristic algorithms

Greedy

- Like Greedy Extended, but the algorithm stops after all hot tuples have been moved
- o If there **are not** many hot tuples (e.g. low skew), may not sufficiently balance the workload

First Fit

- First packs hot tuples onto partitions, filling one partition at a time
- Then packs blocks of cold tuples, filling the remaining partitions one at a time
- Results in a balanced workload, but **does not attempt to limit** the amount of data movement



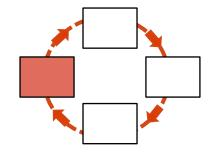
E-Planner: Optimal Algorithms

Two-Tiered Bin Packer

- Uses Integer Linear Programming (ILP) to optimally pack hot tuples and cold blocks onto partitions
- Constraints: each tuple/block must be assigned to exactly one partition, and each partition must have total load less than the average + 5%
- Optimization Goal: minimize the amount of data moved in order the satisfy the constraints

One-Tiered Bin Packer

- Like Two-Tiered Bin Packer, but can only pack blocks of tuples, not individual tuples
- Both are computationally intensive, but show one- and two-tiered approaches in best light



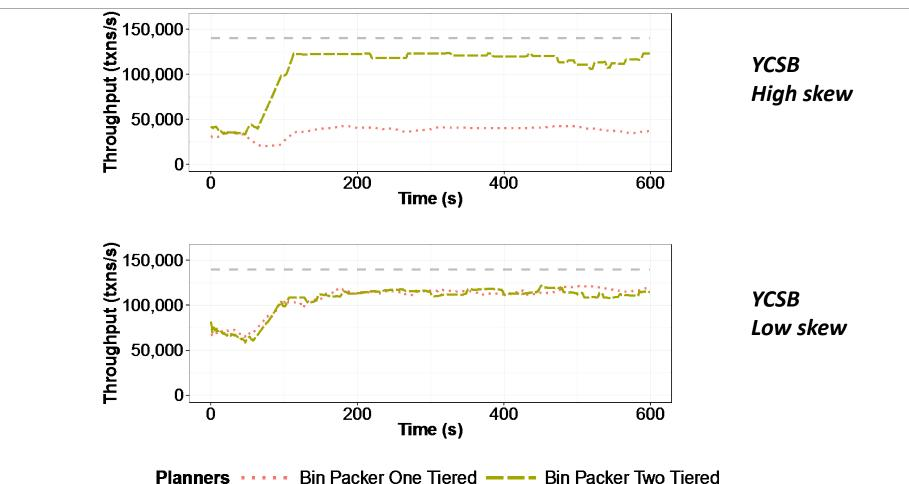
Squall

Given plan from E-Planner, Squall physically moves the data while the system is live

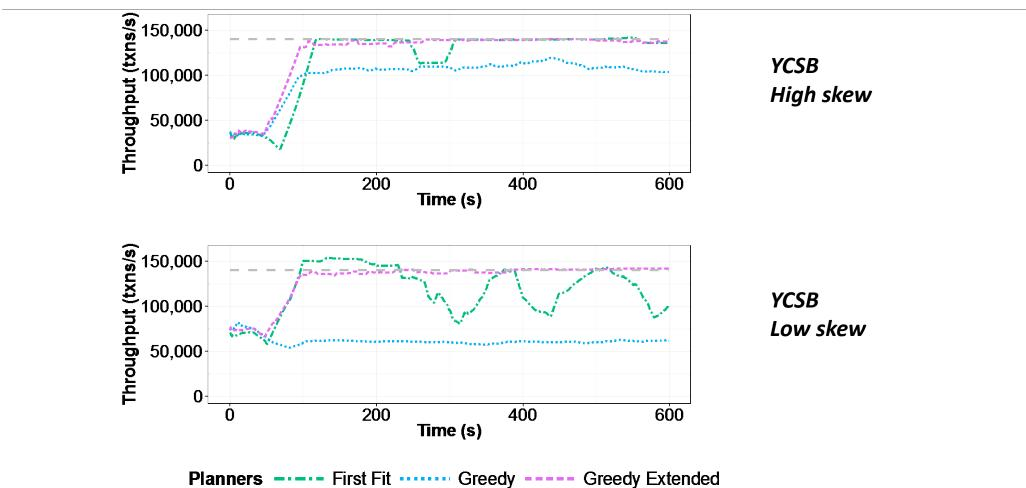
For immediate benefit, moves data from hottest partitions to coldest partitions first

More on this in a bit...

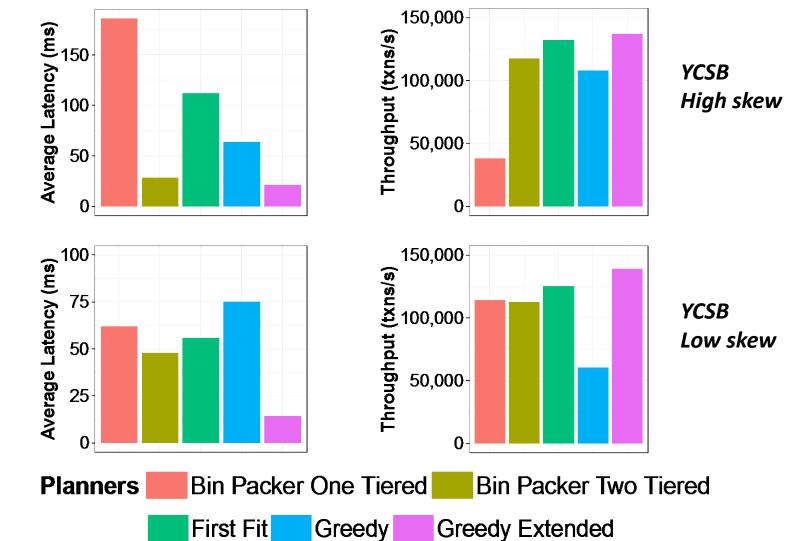
Results – Two-Tiered V. One-Tiered



Results – Heuristic Planners



Results



But What About...

Distributed Transactions???

Current E-Store does not take them into account when planning data movement

Ok when most transactions access a single partitioning key – tends to be the case for "tree schemas" such as YCSB, Voter, and TPC-C

E-Store++ will address the general case

• More later...

Squall

FINE-GRAINED LIVE RECONFIGURATION FOR PARTITIONED MAIN MEMORY DATABASES

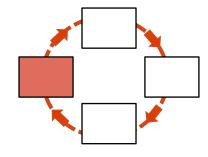
The Problem

Need to migrate tuples between partitions to reflect the updated partitioning.

Would like to do this without bringing the system offline:

• Live Reconfiguration

Similar to live migration of an entire database between servers.



Existing Solutions are Not Ideal

Predicated on disk based solutions with traditional concurrency and recovery.

Zephyr: Relies on concurrency (2PL) and disk pages.

ProRea: Relies on concurrency (SI and OCC) and disk pages.

Albatross: Relies on replication and shared disk storage. Also introduces strain on source.

Slacker: Replication middleware based.

Not Your Parent's Migration

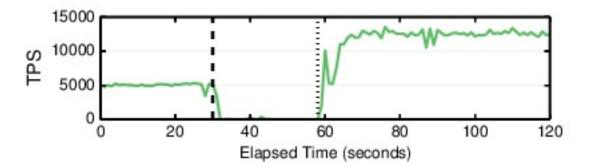
More than a single source and destination

• Want lightweight coordination

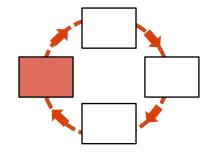
Single threaded execution model

• Either doing work or migration

Presence of distributed transactions and replication



Migrating 2 warehouses in TPC-C In E-Store with a Zephyr like migration



Squall

Given plan from E-Planner, Squall physically moves the data while the system is live

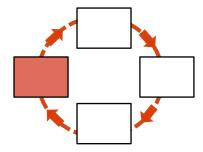
Conforms to H-Store single-threaded execution model

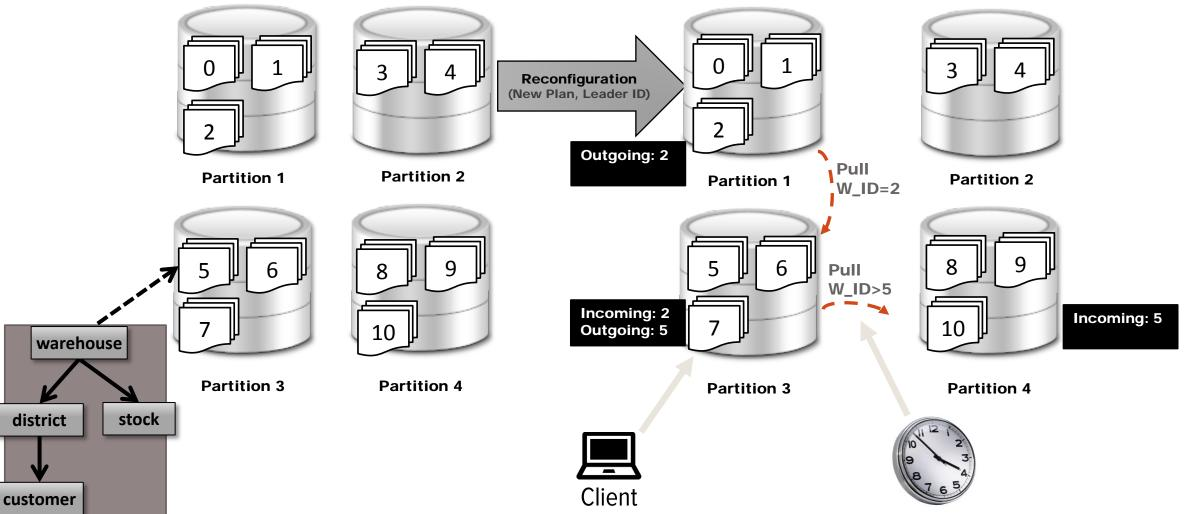
• While data is moving, transactions are blocked

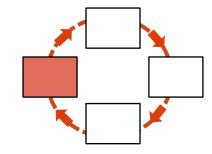
To avoid performance degradation, Squall moves small chunks of data at a time, interleaved with regular transaction execution

Squall Steps

Identify migrating data
Live reactive pulls for required data
Periodic lazy/async pulls for large chunks







Keys to Performance

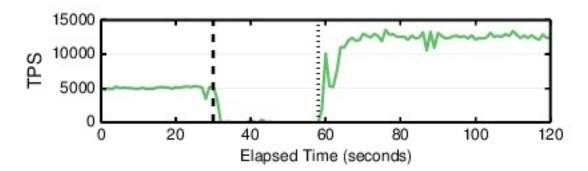
Redirect or pull only if needed.

Properly size reconfiguration granule.

Split large reconfigurations to limit demands on single partition.


Tune what gets pulled.

Sometimes pull a little extra.



Migrating 2 warehouses in TPC-C In E-Store with a Zephyr like migration

Redirect and Pull Only When Needed



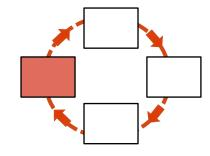
Data Migration

Query arrives, must be trapped to check if data is potentially moving. Check key map, then ranges list.

If either source or destination partition is local check their map, keep local if possible.

If neither partition is local, forward to destination.

If data is not moving, process transaction.

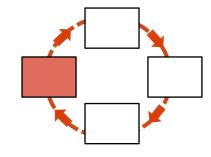


Trap for Data Movement

If txn requires incoming data, **block execution** and schedule data pull.

- Can only block dependent nodes in query plan
- Upon receipt mark and dirty tracking structures, and unblock.

If txn requires lost data, restart as distributed transaction or forward request.



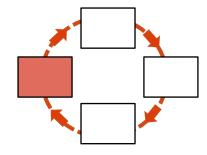
Data Pull Requests

Live data pulls are scheduled at destination as high priority transactions.

Current transaction finishes before extraction.

Timeout detection is needed.

Chunk Data for Asynchronous Pulls



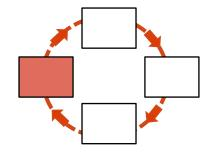
Why Chunk?

Unknown amount of data when not partitioned by clustered index.

Customers by W_ID in TPC-C

Time spent extracting, is time not spent on TXNS.

Want a mechanism to support partial extraction while maintaining consistency.



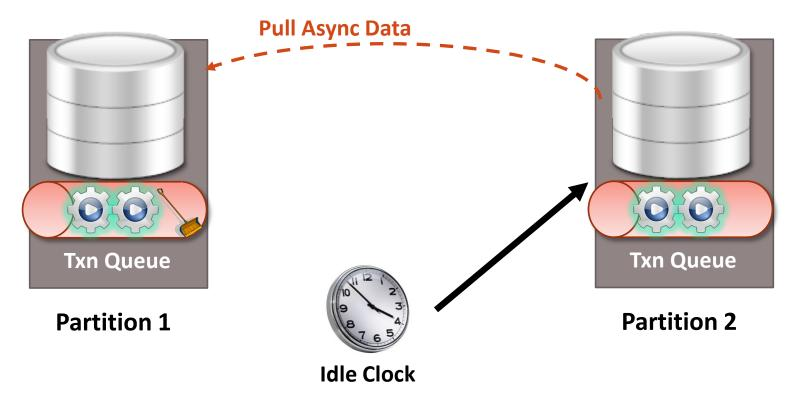
Async Pulls

Periodically pull chunks of cold data


These pulls are answered lazy

Execution is interwoven with extracting and sending data (dirty the range though!)

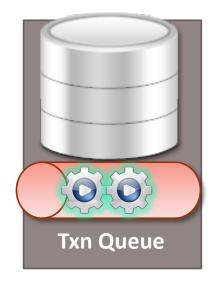
Mitigating Async Pulls



New Transactions Take Precedent

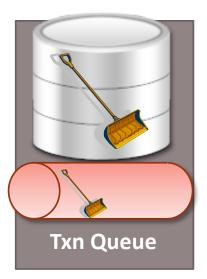


Partition 1

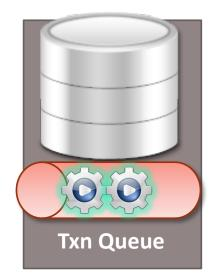


Partition 2

Extract up to Chunk Limit




Partition 1

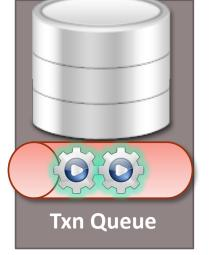


Partition 2

Important to note data is partially migrated!

Repeat Until Complete

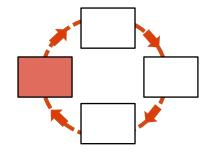




Partition 1

Partition 2

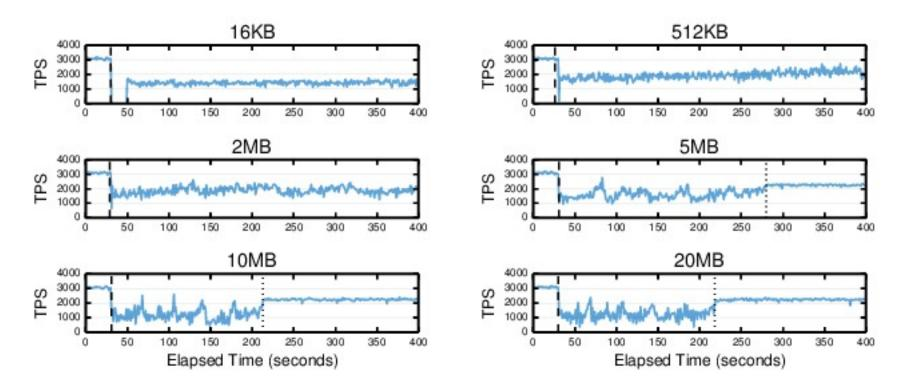
Repeat chunking until complete. New transactions still take precedent

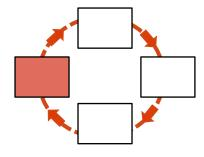


Sizing Chunks

Static analysis to set chunk sizes, future work to dynamically set sizing and scheduling.

Impact on chunk sizes on a 10% reconfiguration during a YCSB workload.

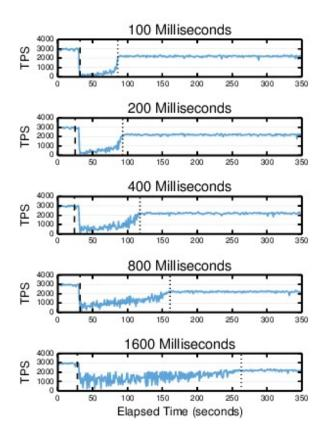


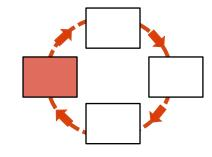


Space Async Pulls

Introduce delay at destination between new async pull requests.

Impact on chunk sizes on a 10% reconfiguration during a YCSB workload with 8mb chunk size.



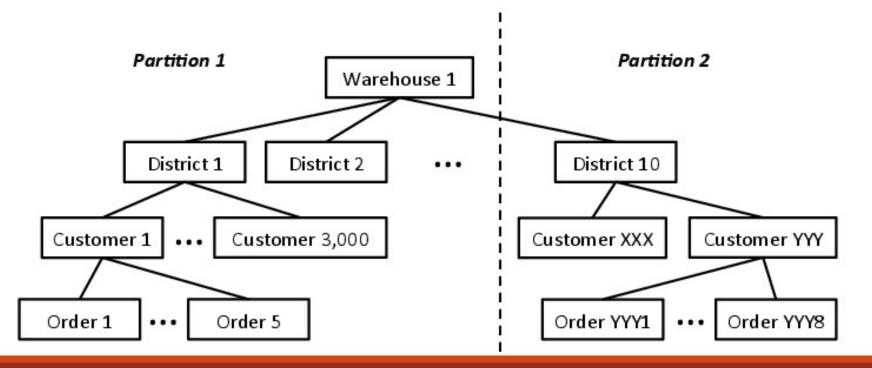


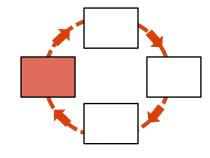
Splitting Reconfigurations

Split by pairs of source and destination

Example: partition 1 is migrating W_ID 2,3 to partitions 3 and 7, execute as two reconfigurations.

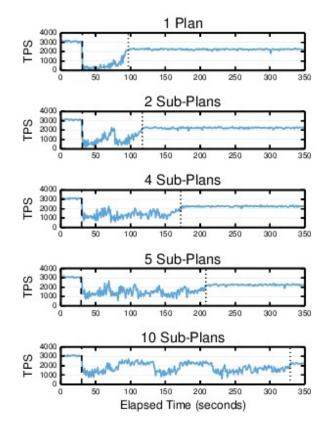
If migrating large objects, split them and use distributed transactions.






Splitting into Sub-Plans

Set a cap on sub-plan splits, and split on pairs and ability to decompose migrating objects

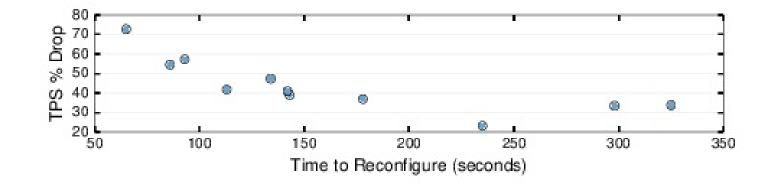





All about trade-offs

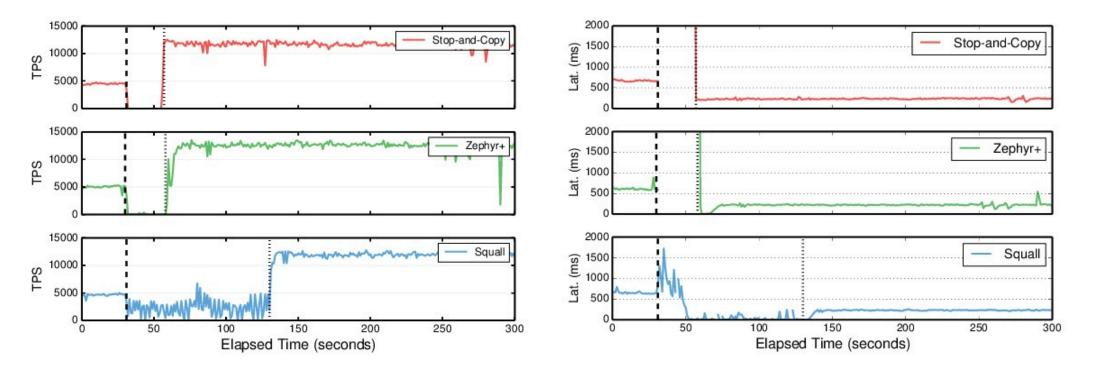
Trading off time to complete migration and performance degradation.

Future work to consider automating this trade-off based on service level objectives.

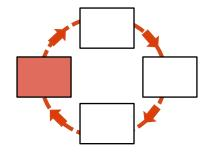




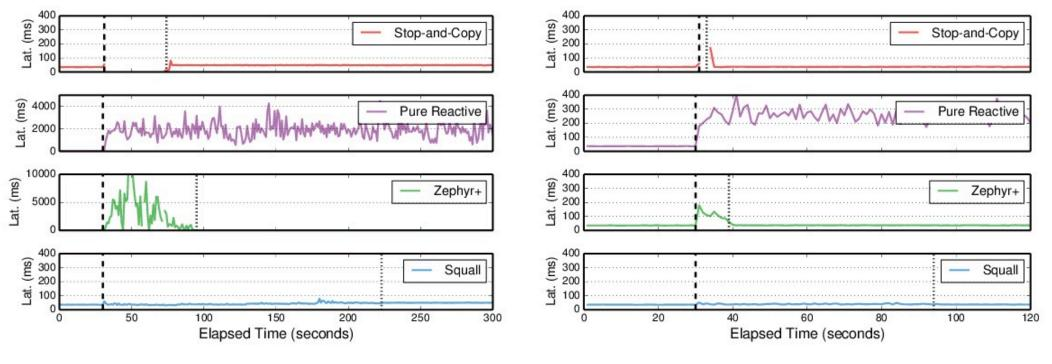
Results Highlight



TPC-C load balancing hotspot warehouses



YCSB Latency



YCSB cluster consolidation 4 to 3 nodes

YCSB data shuffle 10% pairwise

I Fell Asleep... What Happened

Skew happens, two-tiered partitioning for greedy load-balancing and elastic growth helps

If you have work or migrate, be careful to break up the migrations and don't be too needy on any one partition.

We are thinking hard about skewed workloads that aren't trivial to partition.

Questions?